
# Time Mastery Profile<sup>®</sup> Individual Report



Respondent Name Tuesday, June 21, 2005

This report is provided by:

Jerry Teplitz Enterprises, Inc. 1304 Woodhurst Drive Virginia Beach, VA 23454 (800) 77-RELAX (800-777-3529) (757) 496-8008 FAX (757) 496-9955 info@teplitz.com





JERRY TEPLITZ ENTERPRISES, INC.



#### Introduction Time Mastery Profile<sup>®</sup>

We all face a daily dilemma: **too much to do and not enough time to do it**. Time management concerns how we resolve that dilemma. Time is the limiting factor, not activities. We must make tough choices about what to do and what not to do.

#### Time management is really self-management.

Although time is not adaptable, people are. Managing time means adapting ourselves to its passage in some satisfying manner. It means managing ourselves. If time seems to be out of control, it means that we are out of control. To bring ourselves back under control, we must learn new, more appropriate habits.

#### Habits are the key to good time management.

Good results come from good habits; poor results from poor habits. It is important to remember, however, that habits are learned behavior. They can be changed. Your habits may impact your destiny, but you can control your habits.

#### The first step may be to change your thinking.

Henry Ford put it this way: "Whether you think you can or you can't, you're right." What you think is important. You usually act in ways that are consistent with your beliefs. To become master of your time, you must first believe you can do it.

#### In order to change your habits, you must also identify them.

That's what this *Time Mastery Profile*<sup>®</sup> is all about. Over the next few pages, you will be analyzing your habitual time management behaviors. As you do, you'll become more aware of what your time management habits are and whether they help or hinder you.



# 

# Your Overall Time Mastery Level

#### Total Score: 161

٢	Your Overall Time Mastery	Level
Score	Level	What it Means
60-79	I – Beginning Time Mastery	You have limited understanding of managing time. You have many opportunities to develop your skills.
80-115	II – Improving Time Mastery	You have an improving but limited understanding of time management. Skill development remains a high priority.
116-185	III – Intermediate Time Mastery	You have basic knowledge and skills for managing time. Some areas need continued development.
186-221	IV – Competent Time Mastery	You have strong knowledge and skills for managing time. You're on your way to becoming a Time Master.
222-240	V – Excellent Time Mastery	You are a Time Master. You are ready to actively share your knowledge and skills about time management.

# Your Time Mastery Profile<sup>®</sup> Graph

			١	You	r Tin	ne Ma	astei	y Pro	ofile®	Grap	h					
Category\Level	I			Ш									IV		,	v
Attitudes	5	6	7	8	9	10	11	12	13	14	15	16	17	18	19	20
Goals	5	6	7	8	9	10	11	12	13	14	15	16	17	18	19	20
Priorities	5	6	7	8	9	10	11	12	13	14	15	16	17	18	19	20
Analyzing	5	6	7	8	9	10	11	12	13	14	15	16	17	18	19	20
Planning	5	6	7	8	9	10	11	12	13	14	15	16	17	18	19	20
Scheduling	5	6	7	8	9	10	11	12	13	14	15	16	17	18	19	20
Interruptions	5	6	7	8	9	10	11	12	13	14	15	16	17	18	19	20
Meetings	5	6	7	8	9	10	11	12	13	14	15	16	17	18	19	20
Written Communication	5	6	7	8	9	10	11	12	13	14	15	16	17	18	19	20
Delegation	5	6	7	8	9	10	11	12	13	14	15	16	17	18	19	20
Procrastination	5	6	7	8	9	10	11	12	13	14	15	16	17	18	19	20
Team Time	5	6	7	8	9	10	11	12	13	14	15	16	17	18	19	20



#### **Skills Gap Analysis**

Time Mastery Profile<sup>®</sup>

The Skills Gap Analysis pictured on the next page is a tool designed to help you quickly determine where to focus your time management efforts. It shows how you:

- rated your skill in each Time Mastery category
- ranked its importance to your job

The Skills Gap Analysis shows your relative skill in each area, not your absolute skill. For example, your self-assessed skill rating in one category might be 12 (with the lowest possible score being 5 and the highest being 20). If this is your lowest score in comparison with your scores on the other categories, it will appear in the "Less Skill" column. On the other hand, if 12 is your highest score in comparison with the other categories, it will appear in the "More Skill" column. As a result, this tool is intended for use by you to help choose the areas on which to focus your time management skill building. It cannot be used to compare your skill with that of others.

Page numbers are listed below for each category to tell you where to go in this report for specific information, tips, and action plans.

Category	Page Numbers
Attitudes	8-9
Goals	10-11
Priorities	12-13
Analyzing	14-15
Planning	16-17
Scheduling	18-19
Interruptions	20-21
Meetings	22-23
Written Communications	24-25
Delegation	26-27
Procrastination	28-29
Team Time	30-31

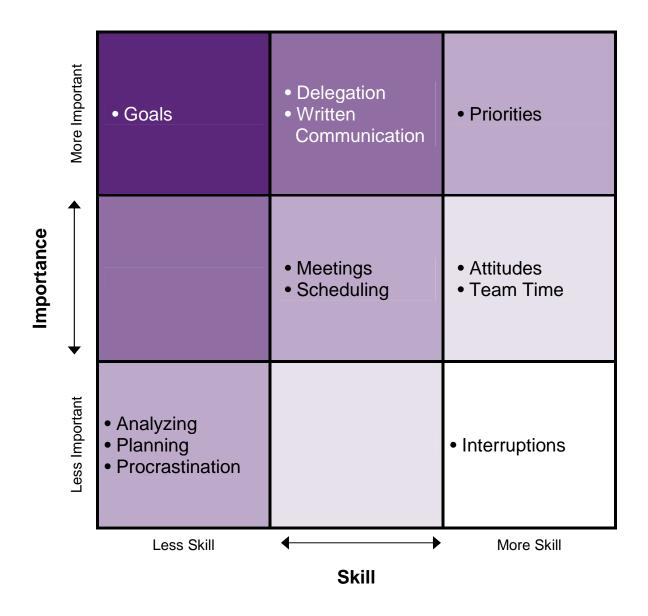


## **Skills Gap Analysis**

Time Mastery Profile<sup>®</sup>

The Skills Gap Analysis shows the **relative ranking of your skill ratings** in each Time Mastery category, as compared to how you ranked its **importance to your job**. Read on to learn more about how to apply this information to build your own Time Mastery Action Plan.

The categories are shaded differently depending on where they fall in the table. Darker shading means that you rated yourself lower on those skills **and** ranked them as more important to your job. You may be most interested in focusing on these categories to improve your time management skill.





# Changing Habits and Building Action Plans

Time Mastery Profile<sup>®</sup>

How much do you really want to change your work habits? Desire is the key to success or failure. In order to change long-established habits, you must want to change. Some habits are relatively easy to change; others can be extremely difficult. A single behavior becomes a cue for another behavior, which in turn may be a cue for still another. In this way, you develop habit sequences that form vigorous modes of patterned behavior.

How long does it take to replace a poor time usage habit with a better time mastery habit? Many of your work-related habits can be successfully changed in three days to three weeks. To eliminate your self-defeating habits and replace them with self-reinforcing habits, try the following approach.

1. Identify the habit you want to change. In order to pinpoint the precise behaviors you wish to change, you will have to analyze many of your behaviors and the situations where they occur. Carefully examine your assumptions to see if any of them are holding you back from achieving the change you desire. The more you know about what you do, when you do it, and why you do it, the easier it will be to identify the habits that are detrimental.

2. Carefully define the new habit you wish to develop. Use the Action Plan questions in each Category to record what you want to change and then to describe the new habit you plan to adopt. Be honest with yourself. Gather the information you need to implement the change and visualize yourself in the new role. Develop a realistic action plan, and get started.

3. Begin the new behavior as strongly as possible. Tell everyone about the new habit you want to develop. Set up a routine to go with your habit. Put signs in your office reminding you of the new behaviors. Remember the importance of cues and how habits are interrelated. If possible, change your environment to give your new habit some "fresh air" to grow in.

4. Do not stray from the behavior until the new habit is firmly established. Many people practice a new behavior some of the time; some practice a new behavior most of the time; only a few practice a new behavior all of the time. Part-time application doesn't develop new habits — new habits come as a result of consistent and persistent practice.

You will be tempted many times to do things the old way. Resist these temptations. Some people rationalize deviations by saying, "Just this once won't matter." The truth is that every time you stray, you must start over again. The more times you attempt to start over, the harder it is to change.

5. Ask other people to help you change. Few of us make significant changes without the support of others. Think carefully about who might be able to help you. How can they help you best? What will you ask them to do? Building a strong support team around you makes new habits much easier to master.

Remember — focus on a few key areas first. Master these, then move on to a few more. Use the Skills Gap Analysis on page 5 and the questions on the next page to decide where to start.



#### **Identifying Where to Begin**

Time Mastery Profile®

**1. What are your strengths?** You probably did better in some areas than in others. There is a tendency to concentrate so much on your weaknesses that you forget to celebrate your strengths. Your greatest time management strengths are those categories that appear in the right column of your Skills Gap Analysis. Go back to page 5 and highlight each of your top strengths. Take time to feel good about them! List those categories below.

**2. Where should you improve?** The *Time Mastery Profile*<sup>®</sup> is an excellent guide for developing good time management behaviors. As you look over those categories where you scored lower on skill, think of them as opportunities for improvement. These are the categories that appear in the left column of your Skills Gap Analysis. List those categories below.

**3. Which categories do you believe are most critical in your job?** These appear in the top row of the Skills Gap Analysis. List them below.

# 4. Which categories that you listed in questions 2 and 3 above do you think you can control the most or change most easily?

**5.** Action Planning. Don't try to change everything at once. You didn't get the way you are overnight, and you're not likely to reshape everything overnight either. Focus on the categories

- which are important to your job;
- in which you have less skill; and
- which you believe you can control or change the most.

The categories that fit the first two criteria tend to be in the upper left corner of the Skills Gap Analysis, but you will want to make sure that the categories you choose also represent areas that you can control or change. List the categories that you want to focus on improving first:

You can find the page numbers for each category in your Skills Gap Analysis on page 4. Turn to the pages for the two or three categories you want to focus on improving over the next few weeks. Master these, then move on to a few more for the next several weeks. The specific category pages will help you develop your Action Plans.



#### Attitudes Time Mastery Profile<sup>®</sup>

Time is a paradox. We never seem to have enough time, yet we have all the time there is. The problem is not a shortage of time, but how we choose to use the time available to us. The key is to concentrate on the essentials, and ignore the nonessentials.

What You Think Is Critical Research has shown that people respond in two primary ways to their environment. At one end are the "internals," people who believe strongly that they can make a difference in their world. Although they may not be able to control everything, they believe they can at least have some mastery over the things that happen to them.

At the other end are the "externals," people who believe they have no control or influence over the things that happen to them. They feel pushed around. They simply react to their environment and may complain about what happens to them.

The more you believe you can control, the more you will try to control, and the more you will control. Of course, there are certain situations that none of us can anticipate. However, letting the possibility of uncertain events govern our daily behavior is selfdefeating. Most of us can probably control far more than we believe we can.



#### Avoid Regrets

Most of us have regrets about what we did or didn't do in the past. Regrets are just part of life. Having regrets is not necessarily bad, unless you let them hinder the future. In a way, regrets are unavoidable, no matter what you do. They often arise because your values change as you grow older.

There are two lessons we can learn from regrets. The first point is that some regrets are irreversible. We need to think carefully about what is really important. The second point is that some regrets are partially reversible. For

instance, if you regret not going to college, you can always choose to go later. But you can't go back to an earlier time or place and change things.

Whether reversible or not, we should never let regrets get in the way of moving forward. We should look back and learn from the past, but we must always realize that we are free to change the future.

You can master your time and your life. In doing so, you will accomplish more and gain more satisfaction from the things you do. You will feel more fulfilled, and the quality of your life will increase. Your time is your life, and as you master your time, you will create a better life.



#### Self-Discipline Pays Off

Most of us have discovered that there is a big difference between knowing what to do and doing it. We know the bridge between the two is called self-discipline, but we can't seem to cross it. Self-discipline can be the difference between those who achieve and those who only dream about it.

Self-discipline is the key to personal freedom. It releases us from the prison of our habits and allows us to fulfill our lives. In a world where we often feel we control nothing individually. self-discipline helps us define that part of the world where we can make a difference.

Where do we find that golden key known as self-discipline? Philosophers and poets. inventors and executives have searched for it throughout the centuries. They can tell us only that it comes from within. Each of us must find it for ourselves. We are the only ones who can unlock our potential and master time management techniques for ourselves.

Reflect on what you have just read about attitudes. Read the statements on the next page. Note ideas and actions to positively adjust your own attitudes.



#### Key Concepts About Attitudes Time Mastery Profile®

• You never seem to have enough time, yet you have all the time there is. The problem is not a shortage of time, but how you choose to

• Time management is really selfmanagement.

use that time.

• Chinese proverb: Besides the noble art of getting things done, there is the noble art of leaving things undone. The wisdom of life lies in eliminating the nonessentials.

• Earl Nightingale: "Habits are the key to success. Successful people form the habit of doing the things that others don't like to do."

- Zig Ziglar: "When you choose a habit, you also choose the results of that habit."
- It is not enough to know; you must also act. Knowledge without action is powerless.
- Most of us only change when we are forced to do so. Force can be either external or internal.
- The key to willpower is "want-power." If you want something strongly enough, you will usually find the discipline necessary to do it.
- Self-discipline is simply doing what you know you should do, regardless of whether or not you feel like doing it.
- Self-discipline is easier if you stop thinking about it and simply do it.
- Press on. Nothing in the world can take the place of persistence.
- Henry Ford: "Whether you think you can, or whether you think you can't, you're right."

Imp	rove Attitudes
The	old habit(s) I want to change or eliminate
The	new habit(s) I want to develop:
Step	s I will take to be sure I begin strongly:
to de	sistency and persistence are the only way evelop new habits. To keep myself from ring from my new habit(s), I will:
	ch people will I ask to help me, and what ask them to do?



#### Goals Time Mastery Profile<sup>®</sup>

It's not how much we do, but what we get done that counts most. Top Time Masters develop clear goals, and then focus on the activities that will achieve them.

Clear goals are SMART goals. They meet several criteria. These goals are Specific. Measurable, Achievable, Realistic, Timed...and written.



#### **Two Approaches**

There are only two ways to approach time mastery. You will either focus primarily on the results you intend to achieve, or you will focus on the activities you are doing. Of course, there is a relationship between goals and activities. You can't "do" a goal, you

achieve it. You do activities. If you do the right activities, you'll achieve the goal.

Our focus — most of the time — is on activities, in part because the goal is not always clear and in part because that is what we have learned to do. No matter the reason. there is a big difference between the two approaches. People who focus primarily on their goals tend to master their time use and accomplish more.



#### Link Goals Together

Goals should be related to one another. The accomplishment of daily goals should lead to the achievement of weekly goals. The accomplishment of weekly goals should lead to the achievement of monthly goals, and so on, up to long-range goals.

Daily behavior is more often controlled by routine tasks and projects. These projects are our short-range goals. Most of us keep track of them by listing all the jobs and assignments we must take care of over the next several weeks. Be sure that your short-term projects lead to longer-term goals.



**Develop the Results Habit** Focusing on results must become a habit. Setting goals, and striving to

reach them, must become a way of life. Never send an email, make a phone call, hold a meeting, or meet with someone without first thinking about what you hope to achieve. When you stop thinking about intended results, you risk getting bogged down in activities that do not help you reach your desired results. These are known as activity traps.

To develop the results habit, think about what you are trying to accomplish every year, every month, every week, every day, every hour, every minute. Read your long-term goals every day, and use them to help sort out all the trivia that comes your way.



#### The way you spend all your time defines who you are. Managing your personal life means asking yourself what kind of life you want to lead and what kind of person you want to be. Changing the way you use your time requires that you set some goals goals about what you want to be and do.

Goals are the key to successful living. The reason more people are not successful is that they do not pursue specific goals. They simply shift from one activity to another without any focus or purpose, naively assuming that things will take care of themselves or will be taken care of by others.

The things that people value can be divided into eight broad areas: family, career, spirituality, social life, financial stability, health, personal development, and leisure. Are you satisfied with the way you distribute your time across all these areas of your life?

The importance of goals cannot be overemphasized. They lead to time mastery. They are powerful because they work.

Consider what you have just read about goals. Review the statements on the next page. Note any actions needed for clarifying your goals.



# Key Concepts About Goals

Time Mastery Profile<sup>®</sup>

• Determine your long-range goals. Make sure you are aiming at what you really want.

• Be sure to set SMART goals: Specific, Measurable, Achievable, Realistic, and Timed.

• Don't try to keep your goals in your head; document them on paper or on your computer.

• Read your long-range goals at least once every day. You will find it easier to sort out all the trivia that comes your way.

• You need short-range goals to know what to do today. You need long-range goals to add continuity and meaning to all your short-range goals.

• Consider projects carefully. Make sure they will move you toward your goals. Identify the critical steps, when they should be done, and who should do them.

• Set deadlines for all your projects. Estimate the time needed and determine the logical starting time to avoid last-minute rush jobs.

• For complex projects, use project management software to organize and manage the details.

• Focus on your goals at all times. Constantly ask yourself, "Will what I am doing right now help me achieve my goals?" If the answer is "no," then switch to something else that will help you.

• Be sure you have at least one significant goal every day. Don't quit until you reach your daily goals. Before long you will develop the habit of setting goals and reaching them.

• Develop and document long-range personal goals. Strive to balance your time across all aspects of your life.

• When conditions change, you may need to modify your goals. As you achieve your goals, be sure to set new ones.

# My Action Plan to Set Goals The old habit(s) I want to change or eliminate: The new habit(s) I want to develop: The new habit(s) I want to develop: Steps I will take to be sure I begin strongly: Consistency and persistence are the only ways to develop new habits. To keep myself from straying from my new habit(s), I will:

Which people will I ask to help me, and what will I ask them to do?

My daily, weekly, monthly, and annual goals now include:



#### **Priorities** Time Mastery Profile<sup>®</sup>

Basically, setting priorities is easy. You decide on your goal, and then you determine which activities must be done to reach the goal. Those activities are your top priorities. Do those things before you do anything else. This is true for all aspects of your life, not just your work. The challenge is to allocate your time to maintain a balance.

You know you ought to do the things that are most important — those valuable activities that contribute to your goals. But you don't always do it that way. Often, you prefer to work at tasks that you like or find interesting. You do this even though these activities may contribute much less to your goals than the more difficult, complex activities. When you examine your activities, you will probably see several ways in which you allocate time ineffectively.



#### Important vs. Urgent

Priorities refer to important things. In order to get better results, you need to spend more time doing important tasks. Unfortunately, most of us are still in the habit of responding to the urgency of things instead of the importance.

Important things are those that contribute significantly to our objectives - they have high value. The more direct the contribution, the more important the activity. Important things also tend to have long-term consequences and effects.

Urgent things require immediate attention. They may or may not relate to our objectives or make significant contributions. But urgent things are far more compelling than important things, so we live in constant tension between the urgent and the important. Our problem is that important things seldom must be done today or even this week, since they are rarely urgent. Urgent things, however, call for our attention — making endless demands and applying pressure every hour of every day.

Many of us believe that virtually everything we do is important. Even if that were true, not everything is equally important. Some things are far more important than others. Even though it may be painful to admit it, we spend much of our day engaged in relatively unimportant activities.

Every activity you do has some degree of both importance and urgency. Generally, activities fall into four categories: Crisis - Important and Urgent; Work to Do — Important, but not Urgent; Trivial Work — Urgent, but not Important; or Time-Wasting Work - neither Important nor Urgent.

One of the key principles for mastering time is to understand that you will almost always have time for the most important things, unless you fill the day with unimportant things first. Your challenge is to decide what the most important things are, and then to focus on those and ignore or work around the others.



#### The Pareto Principle

While attempting to reallocate activities and gain more value from vour time, it will be helpful to remember Pareto's Principle. Vilfredo Pareto, a nineteenth-century scholar, discovered that in any set of elements the critical elements usually constitute a minority of the set. Over the years this concept has evolved into the socalled 80-20 rule: 80 percent of the value comes from 20 percent of the items, while the remaining 20 percent of the value comes from 80 percent of the items.

This 80-20 rule can be related to the importanturgent concept. Important but not urgent items are usually part of the 20 percent that contribute to 80 percent of your results.

Reflect on what you have just read about priorities. Read the statements on the next page. Note any actions needed to clarify and master your priorities.



#### Key Concepts About Priorities Time Mastery Profile<sup>®</sup>

• Think carefully about what priorities mean to you and about how you decide what is really important. Remember, you will never have time for everything, but you will almost always have time for the most important things.

• 80-20 Rule: 80 percent of the value comes from 20 percent of the items, while only 20 percent of the value comes from 80 percent of the items. Learn to concentrate on your highvalue 20 percent and master those activities.

• Most people start with the quick, easy, enjoyable things first. Instead, start with the important things.

• Just because something is urgent doesn't mean it's important. Important activities are those that help you achieve your goals.

• Learn to distinguish between important and urgent.

• Don't allow trivial things to crowd out the important things.

• Don't always do someone else's requests at the expense of your own top priority tasks. Learn when to say no. Do it logically, firmly, and tactfully.

• Constantly switching priorities often results from failure to establish priorities properly in the first place. The best way to set priorities is on the basis of importance.

• Don't switch priorities just because people make loud demands. Be very careful about which squeaky wheels get greased.

## My Action Plan to

#### **Set Priorities**

The old habit(s) I want to change or eliminate:

The new habit(s) I want to develop:

Steps I will take to be sure I begin strongly:

Consistency and persistence are the only ways to develop new habits. To keep myself from straying from my new habit(s), I will:

Which people will I ask to help me, and what will I ask them to do?

My priorities for this week, this month, and this year include:



#### Analyzing Time Mastery Profile<sup>®</sup>

There's an old proverb that the more you do of what you're doing, the more you'll get of what you're getting. If you want better results, you've got to change the way you spend your time. The trouble is that most of us don't really know where our time goes.

If you are like most people, you think you know more about how you spend your time than you actually do. We really believe our memories are good enough for an accurate account of the hours and minutes we spend on a given task. Time after time, people come up short when put to the test. Here's the truth: no one can really master their time use until they know how they spend their time now. Would you expect a doctor to prescribe a cure without first diagnosing the illness? You can't prescribe good time cures without diagnosing the problems.



#### Habits Control

It is our habits that determine most of what we do daily. Habits, however, can either help us or hinder us. It depends on the habit.

Habitual behavior consumes a great deal of our time. This behavior is often unconscious. Although we may claim to remember where our time does, countless studies have demonstrated that we need more certainty about what is actually happening. Furthermore, because we fail to perceive time use accurately, we frequently think of it as beyond our control. No doubt some of it is beyond our control, but there is still much we can do with the rest.

Before we can control our time, we must understand how it is truly being used. We must accept the fact that we are the cause of most of our time problems, no matter how much we would like to blame others. We must also acknowledge that the solutions to many of our time problems must come from inside ourselves, not from external sources.

The point is that everything you do, all day long, either helps you move toward your goal or it doesn't. If it doesn't help, it hinders. If possible, you want to avoid doing anything that hinders your progress.

Keep a Time Log

Keeping a daily log of your activities and the time spent on each is an excellent way to highlight established time patterns. By understanding these patterns, you can create new time habits that will result in good time mastery.

You can also use your time log to answer the question, "Who controls my time?" Go through each activity listed and ask yourself whether it represents discretionary time or time controlled by someone else. Caution must be exercised here. It is often easy to assert that someone else is in control of your time when actually you have wide discretion in performing an activity.



#### **Return on Time Invested**

The Japanese word "kaizen" sums up the rationale for analyzing time. Kaizen means continual incremental improvement. Whatever our time habits are. we didn't get them overnight. We will not change everything overnight either. The important point, though, is that we can change.

Every year, more technologies become available to help people master their time. Opportunities for improvement involve the use of these new technologies. For example, electronic meeting schedulers, PDA's, mobile phones, satellites, and the Internet offer many timesaving possibilities.

Time Masters recognize the value of exploring options and opportunities to analyze and improve on existing time habits. By continually looking, you will find more and more ways to improve.

Consider what you have just read about analyzing time. Review the statements on the next page. Note actions needed for analyzing your time.



# Key Concepts About Analyzing Time

Time Mastery Profile<sup>®</sup>

• Everything you do either helps you or hinders you. Once your time is spent, it can't be recovered.

• The key is to make sure your activities are consistent with your goals.

• Keep a record of how you spend your time for at least one week every year. Discover what you do, when you do it, and why you do it.

• Ask others to tell you how you waste your time, or how you could spend your time better. They may see what you can't see.

• Practice kaizen. Strive for continual improvement.

• Explore opportunities to try out new technologies to streamline processes and save time.

• Regularly examine work procedures for jobs you are doing. What are the steps involved? Who does them? When are they done? Can any steps be eliminated, shortened, or simplified?

• Ask your peers, staff, or team to help brainstorm new ideas. Look for ways to eliminate steps, combine operations, shorten procedures, streamline work, and remove obstacles.

• Don't invest more time and energy in a situation than it is worth. Use the Important/ Urgent information on page 12 as a guide.

• Keep records of your crises. Analyze them and look for patterns. Are they recurring or unique? Can any of your crises be predicted?

• If faced with constantly recurring crises, find out why things keep going wrong and fix them. Many recurring crises are caused by poor planning, poor coordination, and poor followup. My Action Plan to Improve Analyzing The old habit(s) I want to change or eliminate: The new habit(s) I want to develop: Steps I will take to be sure I begin strongly: Consistency and persistence are the only ways to develop new habits. To keep myself from straying from my new habit(s), I will: Which people will I ask to help me, and what will I ask them to do?



#### Planning **Time Mastery Profile®**

Everyone admits that planning is important, but few actually spend as much time planning as they should. Many claim they don't have time to plan. Planning is a habit. People who plan regularly master the habit of planning. It simply becomes part of the regular routine, so finding time is no longer a problem.

Many of us fail to plan because we are actionoriented. We prefer to be in the thick of things, doing instead of thinking. As a result, we react to whatever happens around us. Planning is the only way to break out of the reactive pattern.



#### Plan Work and Time

The key to successful planning is to plan both work and time. Simply ask these six questions:

1. Results — What are my goals; what do I expect to accomplish?

2. Activities — What will I have to do to get those results?

3. Priorities — What are the priorities involved?

4. Time — How much time will each activity require?

5. Schedules — When will I do each activity?

Flexibility — How much flexibility must I allow for the unexpected things I can't control?

The first three questions form a work plan. The last three questions make a time plan. You need both.



#### Take Control

Planning is an attempt to control as much of your time as possible. But remember, you can't control everything. Many things are simply beyond your control.

If you fail to control whatever time you can, you will diminish your effectiveness. Whether you can take charge of eight hours daily or just one hour is irrelevant. The idea is to control whatever time you can so that you can spend as much time as possible on important issues.



#### Weekly and Daily Plans

The daily "to do" list is the most common time plan used today. While daily planning is certainly worthwhile, weekly planning is even better. It provides a longer perspective and allows more room for options. You can use the same six questions to develop a daily plan or a weekly plan.

To prepare a weekly plan, ask the six basic planning questions for next week. If possible, do this at the end of the preceding week. For instance, you might take time out on Friday afternoon, or perhaps on the weekend. Preparing a weekly plan only requires about 30 minutes for most people, but it will enable them to recover at least an hour a day. An extra hour or more every day for important work will produce remarkable results in almost any job.

Reflect on what you have just read about planning. Read the statements on the next page. Note any actions needed to improve your time planning.



# Key Concepts About Planning Time Mastery Profile®

	My Action Plan to
<ul> <li>To improve your planning, ask six questions:</li> </ul>	My Action Plan to Improve Planning
(1) What results do I intend to achieve?	The old habit(s) I want to change or eliminate:
(2) What must I do to get those results?	
<ul><li>(3) What are the priorities?</li><li>(4) How much time will each activity require?</li></ul>	
(5) When will I do each activity?	
(6) How much flexibility must I allow for the	
unexpected things I can't control?	
<ul> <li>Flexibility is the key to successful planning.</li> </ul>	The new habit(s) I want to develop:
Allow time for unexpected things like	
interruptions, problems, and crises.	
<ul> <li>Be slow to alter your plan when the</li> </ul>	
unexpected strikes. A thoughtful response is	
usually better than a quick reaction to events.	
Prepare a plan for every week. An excellent	Steps I will take to be sure I begin strongly:
time to do this is on Friday afternoon before	
you leave work. Ask other people to do the same thing. Meet with key people to review the	
plans for next week, and coordinate priorities	
and activities. These meetings can be face-to-	
face, by telephone, via email, or instant	
messaging.	Consistency and persistence are the only ways
<ul> <li>Make sure your daily "to do" list has</li> </ul>	to develop new habits. To keep myself from
priorities and time estimates. You run out of	straying from my new habit(s), I will:
time, not work.	
Make sure deadlines and time estimates are	
realistic. Don't ignore them.	
<ul> <li>Learn to control your unplanned action</li> </ul>	
impulses.	
<ul> <li>Be prepared for a productive start tomorrow</li> </ul>	Which people will I ask to help me, and what
morning. Set things out tonight before you	will I ask them to do?
leave, so they'll be ready when you get there.	



#### Scheduling Time Mastery Profile<sup>®</sup>

Many people use the terms "planning" and "scheduling" interchangeably. Actually, they refer to two different activities. Planning is deciding what to do. Scheduling is deciding when to do it. Scheduling is simply picking a time to do the activities.

Scheduling, some people say, is just not possible. Things just don't work out the way they intend them to. You can't anticipate what's going to happen on any given day. Yet, at least half the things you schedule will probably work out exactly as planned. The more you work at it, the more you master it. The more you try to schedule, the more you learn about how to schedule successfully.

Scheduling is the secret for making things happen. Planning is an intention; scheduling is more like a commitment. Things that are scheduled tend to happen and happen on time. Things that are not scheduled may never happen. If you want it to happen, schedule it.

#### Maintain Flexibility

The biggest mistake people make in scheduling is to allocate every minute of their day. You can seldom control the entire day because there are just too many unexpected things that make demands on your time. You must leave room for the unexpected when you are constructing your schedule. For example, most people know that they will be interrupted during the day, but very few actually plan for interruptions. Remember, interruptions are a part of your job. Planning for interruptions means leaving room for them in your schedule.

**Schedule Quiet Time** If you work in an office, an endless stream of emails, voice mails, and interruptions makes it difficult to get things done. The constant start-stop-restart pattern stretches jobs out longer than necessary. It often reduces the quality of your work. You accomplish only about half of what you should be able to do during the work day. Quiet time can change much of this.

Quiet time is simple: create an uninterrupted block of time so you can concentrate on your work. This usually means turning off the telephone, ignoring emails, and blocking dropin visitors for a while. Find an empty conference room, turn off your telephone, turn off the email notification on your computer, close your door, go to the library, or ask for help from those in your work area. A big benefit is that in one hour of scheduled quiet time, you can get as much done as you could in three or four hours of regular time.



#### Get An Early Start

Everyone knows that starting early is good advice for mastering time, but we don't all follow it. Get a good, productive start and you're more likely to have a successful, productive day. Get a poor start and you'll be playing catch-up all day.

Starting early can have three different meanings. First, it might mean starting the day at an earlier hour. Many people find this beneficial. Second, it might mean starting to work when you get to work. Don't waste the first hour of the day on coffee, conversation, or newspapers. Third, it might mean starting on projects earlier than you normally would and giving yourself more lead time.

The key to scheduling is the belief that there is a time and place for everything. Scheduling allows you to consider the appropriate time and place in advance, when you still have an opportunity to do something about it. Scheduling allows you to operate purposefully rather than randomly. You are likely to get more accomplished in less time and have more time to do other things that are also important. Reflect on what you have just read and review the statements on the next page. Note any actions needed to improve your scheduling habits.



#### Key Concepts About Scheduling Time Mastery Profile®

• Little ever happens in your life until you create the space for it to happen. That means scheduling.

• Schedule the most important activities for each day. This simply means picking a specific time to do them. Things that are scheduled are much more likely to happen.

• Don't hesitate to take large time blocks for important work. Schedule quiet time so you won't be interrupted.

• Prepare tomorrow's schedule before you leave work today. You won't risk starting your day by reacting before you consider what's really important.

• Make a list of small jobs that only require a few minutes. When you have little time gaps during the day, do one of the small jobs instead of wasting those few minutes.

• Group related items and actions whenever possible.

• Be sure to allow enough time for each activity. Most people are overly optimistic. They don't allow enough time, and they often start late. As a result, their jobs are more frantic and pressured than they need to be.

• Set time limits for everything you do. Try to finish within the time allowed.

• Whenever possible, set appointments to see people. Call ahead or use email to confirm that they will be there.

• Schedule regular times for talking with key people.

• Identify your prime time — the time of day when you're at your best and when you do your best work. Try to set this time aside for completing important projects, making important decisions, or doing creative work.

• Schedule time to do it right the first time. You won't have to waste time doing it over. © 2003 by Inscape Publishing, Inc. All rights reserved. Reproduction in any form, in whole or in part, is prohibited. Version 1.1

	ction Plan to rove Scheduling
The o	old habit(s) I want to change or eliminate
The r	new habit(s) I want to develop:
Steps	s I will take to be sure I begin strongly:
otopt	
-	
	istency and persistence are the only way velop new habits. To keep myself from
stray	ing from my new habit(s), I will:
	h people will I ask to help me, and what ask them to do?
WIII	



#### Interruptions

**Time Mastery Profile®** 

Realize that interruptions are part of your job and that it may be your attitude that needs adjusting. When interrupted, most of us are at least mildly irritated; we don't like to stop what we're doing and focus on something else. Sincerely try to look at interruptions in a different way. Instead of being upset when an interruption occurs, think of it simply as part of the job. You'll be less frustrated and better able to stay in control of the situation.

Realize, though, that you will not achieve total control of interruptions. When you work with people, you must expect some of their actions to be unpredictable. The basic idea is to accept the uncontrollable and control the controllable.

The key is to allow enough time in your schedule for unexpected, uncontrollable events. If you allow flexibility for interruptions, you won't be so frustrated when they do occur. If you don't allow adequate flexibility in your schedule, interruptions will occur anyway, and vour frustration level will rise.



#### **Analyze Interruptions**

The single most useful approach for reducing interruptions is to keep records. Note who interrupts you, when they interrupt, how long it takes, and what it concerns. Look for patterns among your interruptions. No matter what the pattern, knowing what it is puts you way ahead. You can't solve a problem until you have accurately identified it.

Everyone struggles with interruptions. Most of us complain about them, but do little else. It would be far better to analyze them and systematically work to control them. In the words of the ancient Greek philosophers, "It is better to light one candle than curse the darkness."



#### **Bunch Things Together** Some of your interruptions are important, but most are merely

routine. They need to be handled, but not

immediately. To get better results, ask people to hold routine items in order to discuss them at one time.

Schedule regular meetings with key people. Encourage people to set appointments instead of relving so much on spontaneous drop-in visits. A simple one-on-one meeting, once a day or once a week, could work miracles in vour schedule.



#### **Tame Telephones and Email**

Phone calls and emails are important. Everyone knows that. Studies show,

however, that many emails and business calls aren't about business. Even calls that start discussing significant topics often digress into trivia. And too many emails are unnecessary, or they suffer from incomplete information that requires further clarification. Don't let noncritical conversations and email messages distract you from the business in front of you.



#### Limit Socializing

Socializing is like aspirin: a little helps a lot, but too much can be harmful. We need to talk to each other. Communication is the organizational grease that keeps everything working smoothly. The issue is more a matter of degree. We want to continue the necessary socializing and stop the unnecessary part. Learn to recognize your actions for what they are. Socializing can be reduced without becoming antisocial.



#### **Interruptions Are Human**

As long as we work together there will be interruptions. They are part of your job, but that doesn't mean you must be at the mercy of whatever interruptions occur. Practice prevention and reduction techniques whenever you can.

Consider what you have just read about interruptions. Review the statements on the next page. Note any actions needed to control your interruptions.

© 2003 by Inscape Publishing, Inc. All rights reserved. Reproduction in any form, in whole or in part, is prohibited. Version 1 1



#### Key Concepts About Interruptions Time Mastery Profile®

• Interruptions are more manageable when you accept that they are part of your job.

- Keep a record of all your interruptions. Find out who interrupts you, when it happens, how long it lasts, and what it concerns. Look for patterns.
- Allow enough time for interruptions in your daily schedule.
- Keep interruptions short and you will solve half the problems.
- Suggest alternatives, such as email, voice mail, or fax.
- Bunch things together and handle several things in one visit, call, or email.
- Stand up when someone comes into your office or when you answer the phone. Standing up gives you a better position for controlling how long the interruption lasts. You can begin walking out of your office (or telling the caller you must go) to more quickly conclude the interaction.
- Rearrange your furniture so you don't face the door or the traffic flow.
- Get through the small talk as quickly as possible. Get right to the point and stay there.
- Set up quiet time when you won't be interrupted.
- In open work areas, turn down the level of telephone bells or ringers. Better still, try blinking lights instead of bells.
- Socializing is like aspirin. A little helps a lot, but too much can be harmful. Don't rationalize that all conversations are worthwhile.

• After the interruption, train yourself to go right back to the task you were doing. Don't use the interruption as an excuse to drift aimlessly.

	The old habit(s) I want to change or eliminate:
	The new habit(s) I want to develop:
	Steps I will take to be sure I begin strongly:
g	

My Action Plan to

**Control Interruptions** 

Consistency and persistence are the only ways to develop new habits. To keep myself from straying from my new habit(s), I will:

Which people will I ask to help me, and what will I ask them to do?



#### Meetings **Time Mastery Profile®**

Most people complain that meetings are major time-wasters. Yet they don't complain about effective meetings because they enjoy them. It's just the nonproductive meetings that cause so much grief.

The following sign used to hang on the wall of one company:

"Intelligence is no substitute for information; Enthusiasm is no substitute for ability; Willingness is no substitute for experience."

Then one day someone added a new line: "And a meeting is no substitute for progress."

Here are some of the common reasons for wasted time in meetings:

- No real purpose
- Ambiguous objectives
- Wrong people present
- No agenda
- People aren't prepared
- Agenda isn't followed
- Too many people present
- Starting late
- Ending late
- No results or decisions
- Poor follow-up



#### Who's Responsible?

When meetings waste time, everyone usually shares the blame. The people in charge aren't doing their job well. The attendees aren't doing their job well either. It takes effective behavior from everyone to make a meeting work. The person in charge.

however, must carry the brunt of the responsibility.

Different people react to being in charge of meetings in different ways. Some see it as an opportunity to dominate the group. Others are caught up only in the social process of group interaction, with little need for achievement. Some use meetings to justify inactivity.

The majority, however, truly wish to do something effective, but may not know how. Ironically, while all organizations need productive meetings, only a handful do anything to teach people to master the skills needed to plan and conduct good meetings.



#### **Everyone Benefits**

Of all the major time-wasters, meetings are probably one of the easiest to solve. And eliminating wasted time in meetings will probably do more good for more people at one time than solving almost any other time management problem. It takes a little effort, but the rewards are especially attractive: higher morale, greater productivity, and time savings.

Advances in technology have made it much easier to schedule meetings, allowing meeting organizers to save time even before the meeting takes place. Some people still call or email back and forth to find time when everyone can meet. However, various types of scheduling software enable you to check other people's calendars and set up a common meeting time. These programs also include meeting reminder features, which help get people to meetings on time, and they make it very easy to notify everyone when a meeting must be cancelled.

Consider what you have just read about meetings. Read the statements on the next page. Note any action ideas for improving your meetings.



# **Key Concepts About Meetings**

Time Mastery Profile®

 Clarify the specific purpose of the meeting. Be sure it is really necessary. One-way communication does not require a meeting.

- Consider alternatives to meetings, such as • emails or conference calls.
- Explore scheduling software options to streamline the process.
- Whenever you must hold a meeting, make an agenda and stick to it.
- Invite only those people whose attendance is necessary and let them know how to contribute.
- Identify a specific result to be achieved for each agenda item.
- Set time limits for each agenda item. Make • sure the most important issues get the most time.
- Be prepared for the meeting. •
- Set a time limit. Start on time, stay on time, and stop on time.
- Allow people to come and go as their contribution is needed and completed.
- Stay in control. Resist tangents. Keep things on target.
- Keep the meeting small. You won't • accomplish much with more than five to eight people.
- Try holding meetings where everyone stands up. You'll get more done in less time.
- Summarize the results of the meeting. Clarify or review assignments.

Prepare a follow-up action plan. Note what • must be done, who will do it, and when it is due. Give a copy to everyone at the end of the meeting.

mprov	re meetings
The old	habit(s) I want to change or eliminate
The new	habit(s) I want to develop:
Steps I v	vill take to be sure I begin strongly:

Mv Action Plan to

Improve Meetings

Consistency and persistence are the only ways to develop new habits. To keep myself from straying from my new habit(s), I will:

Which people will I ask to help me, and what will I ask them to do?



## Written Communications

**Time Mastery Profile®** 

Handling all the written communications we receive every day is a problem! And it's getting worse, not better. Letters to read, letters to write. Emails to send, emails to respond to. Reports to prepare, reports to read, reports to file. And both regular and electronic mail never stop.

For many of us, the paper and electronic communications spill over into our personal time. Advances in technology have resulted in our work creeping into other areas of our lives. Email reaches us at home day or night, and even on our mobile phones. The line between work time and personal time continues to blur.

#### **Communication Overload**

Paper and electronic communications provide information, and information is the lifeblood of any organization. Without it, we couldn't conduct business. But it grows at such a staggering rate that it's also creating a communication overload.

There's even a Clutter Law: Clutter expands to fill the space available, whether in your office or on your computer hard drive. Clutter confuses. It also promotes poor work habits.



#### **Psychological Factors**

Although we complain about it. rarely do we do anything to reduce the amount of paper and documentation around us. In part, this reluctance stems from our failure to understand the psychology of written communications.

Written communications can be a tremendous security blanket. We feel safe and important with lots of these documents around us, whether paper or electronic. We feel exposed in their absence. We sometimes assess our value by the amount of documents we handle. Even our loyalty to the organization may be measured in documents processed and produced.

Written communications are often the essence of our work. There is simply no way to escape them. Because they are so common, we accept them as normal. We have even been conditioned since childhood to think that all communication is "good."



#### **Healthier Habits**

Written communications are often required to make things happen. The key seems to be in maintaining the proper level at all times, realizing that these documents are only a means to an end, seldom the end itself.

Like many other things, the way we handle written communications is largely habit. We're probably unaware of exactly how much volume we handle, or how much we impose on others. But just as we've developed the habit of putting too much emphasis on paper and electronic documents, we can also develop the habit of resisting them.

Written communications may be inevitable, but being buried in them is not. We can learn to trim out the unnecessary parts and concentrate only on those documents that help us achieve results.

Reflect on what you have just read about written communications. Review the statements on the next page. Note action ideas for improving your skills in handling paper and electronic communications.



# Key Concepts About Written Communications

Time Mastery Profile<sup>®</sup>

• There are only four things you can do with a paper or electronic document: dump it, delegate it, do it, or delay it.

• Analyze your documents to see what can be eliminated, shortened, modified, combined, or otherwise improved.

• Screen and sort all incoming communications: action, reading, filing, or trash.

• Develop criteria for what to respond to and what to discard or delegate.

• To manage your paper and electronic communications, ask three questions about everything that comes your way: (1) Will I really do anything with it? If the answer is "no," don't accept it. If the answer is "yes," ask the next two questions. (2) When will I do it? (3) Where will I keep it?

• Develop a system to help keep track of details and handle follow-up on time.

• Develop routines and standard responses; streamline everything you can. Simplify all reports.

• Schedule regular work sessions for your paper and electronic communications.

• If possible, handle each piece of paper or electronic document only once. Don't set it aside without taking some action on it.

• Use dictation, email, voice mail, and fax to help speed up your communication chores.

• Schedule time to read on a regular basis. Be selective in what you choose to read.

- Learn to read faster and better.
- Clean out your paper and electronic files at least once a year. Have a party.

	en Communications
The o	Id habit(s) I want to change or eliminate:
The n	ew habit(s) I want to develop:
THC II	
Steps	I will take to be sure I begin strongly:
•	
	stency and persistence are the only way
	relop new habits. To keep myself from ng from my new habit(s), I will:
Strayi	
Whick	people will I ask to help me, and what
	ask them to do?



#### **Delegation** Time Mastery Profile<sup>®</sup>

Mastering delegation today is different than it used to be. Historically, delegation was a vertical process, flowing downward through the chain-of-command from one superior to his or her staff. Vertical delegation followed the flow of formal authority through the organization.

Today, with a growing emphasis on selfdirected work teams and quality teams, horizontal delegation is as important as vertical delegation. Horizontal delegation involves delegating to peers or others over whom you have no formal authority. Some people believe that since they have no formal authority, they cannot delegate effectively. This isn't true.

The assumption from the past was that formal authority gave you the right to dictate to people: do it or else. But this was only partially true. Coercion did indeed bring about performance, but not always excellent, highquality performance.

Acceptance Authority An alternative explanation may be more helpful. You never have any more authority over another person than that person is willing to grant you. Your authority, in other words, depends on acceptance by the other person. This means that the only condition for delegation is someone willing to accept what you want to delegate. Acceptance authority does not rely on formal authority relationships; it relies on your ability to persuade someone to do something.

What Is Delegation? Delegation today means worksharing, whether vertical or horizontal. It means sharing responsibility and authority with others and holding them accountable for performance.

Responsibility refers to the job assignment the intended results. It also includes the obligation to perform the activities necessary to achieve the intended results. Authority refers to the right to act and make decisions. Successful delegation requires authority equal to the responsibility. Accountability means being called upon to answer for actions and decisions. It also implies rewards and penalties.

Effective Delegation For most of us, delegation involves a dilemma. We must keep what we want to give up — the responsibility — and we must give up what we want to keep — the authority. How well we handle this dilemma determines our success in delegating.

Delegation is a powerful tool for empowering people. However, it requires a high level of trust between delegator and delegatee. Trust takes time to develop. Delegation works best when the organizational climate emphasizes employee development, growth, innovation, creativity, and human dignity.

Reflect on what you have just read about delegation and read the statements on the next page. Note the action you can take to improve the way you delegate.

#### **Steps for Effective Delegation**

- 1. Think and plan first.
- 2. Clarify the responsibility and results intended.
- 3. Select the right person.
- 4. Decide on the authority level.
- 5. Decide on controls and checkpoints.
- 6. Create a motivating environment.
- 7. Hold them accountable.



# **Key Concepts About Delegation**

Time Mastery Profile<sup>®</sup>

General Levels of Authority
Level 1: Get the facts, I'll decide.
Level 2: Suggest alternatives, I'll decide.
Level 3: Recommend an alternative, I'll decide.
Level 4: Decide, wait for my approval.
Level 5: Decide, act unless I say no.
Level 6: Act, report results.
Level 7: Act, report if unsuccessful.
Level 8: Act, reporting not needed.

• Be sure to delegate enough authority to enable the other person to accomplish the intended results. Remember the eight levels of authority.

• Consider how you will manage the job before you delegate it. If you can't manage it, maybe you shouldn't delegate it.

- Consider the behavioral style of the other person. Adapt your delegation accordingly.
- Don't interfere, undercut, overrule, or arbitrarily reverse others' decisions.
- Delegate the right to be wrong. Use mistakes as a learning process.
- Write out the pertinent details of the delegation. Give the other person a copy.
- Follow-up does not mean breathing down a person's neck. Leave the person alone to do the job, but maintain regular checks at critical points along the way.
- Don't simply accept upward delegation. Ask for solutions along with problems. Help others learn to make their own good decisions.
- Insist on results, but not on perfection. There are usually many ways to get the same result. Don't insist that other people do it your way. Learn to live with differences.

My Action Plan to **Improve Delegation** The old habit(s) I want to change or eliminate: The new habit(s) I want to develop: Steps I will take to be sure I begin strongly: Consistency and persistence are the only ways to develop new habits. To keep myself from straying from my new habit(s), I will: Which people will I ask to help me, and what will I ask them to do?



#### **Procrastination**

Time Mastery Profile<sup>®</sup>

Procrastination plagues all of us. More plans go astray, more dreams go unfulfilled, and more time is wasted by procrastination than by any other single factor. For many people, procrastination becomes a harmful habit that can impede their personal and professional development.



Procrastination Prevents Success

Success comes from doing the really important things critical to obtaining results. Essentials are most subject to procrastination, for we seldom seem to procrastinate about unimportant things. If we could only learn to shift our procrastination from important to unimportant matters, our problem would disappear!



What Causes Procrastination?

Procrastination respects no one. All of us suffer from it at one time or another. Procrastination is doing low-priority actions or tasks instead of high-priority ones. Procrastination is straightening your desk when you should be working on that report; watching TV when you should be exercising; having another cup of coffee when you should get back to the office; calling on the friendly customer who buys very little when you should be preparing a sales presentation for that tough prospect who could buy much more: avoiding co-workers rather than telling them bad news; staying away from the office to avoid critiquing a staff member's performance; and postponing time-consuming activities with your children because something always seems "more urgent."

Procrastination can be traced to three major causes. We tend to put off

- things that are unpleasant;
- things that are difficult;

things that involve tough decisions.

Yet these are the very things that contribute most to our success.

When we don't want to do something, we putter around with little things. We try to keep busy so that we have an excuse that will ease our consciences.

Have you ever noticed how putting off a task never makes it disappear? Postponing it only makes it worse. Anxiety nags at you, and you're more likely to get irritable.

None of us escapes our quota of difficult or disagreeable tasks. They do not fade away by being ignored. Eventually, we have to roll up our cuffs and wade into them. In the meantime, we suffer.

#### **Preventive Action**

Changing your do-it-later urge into a do-it-now time mastery habit requires positive action. Don't defend your procrastination habits; change them instead. If you simply defend, deny, or rationalize them, there is no hope for improvement.

The most valuable thing you can do when you are procrastinating is to admit it. As long as you continue to deny or rationalize your procrastination, you are not in a position to overcome it. Once you admit that you are procrastinating, you can examine your situation and determine why in order to find a technique for conquering your procrastination. In the end, procrastination — like any problem — can be solved only by positive action.

Consider what you have just read about procrastination. Read the statements on the next page. Record action ideas for learning to conquer your tendency to procrastinate.



## Key Concepts About Procrastination

Time Mastery Profile<sup>®</sup>

• When procrastinating, the best thing you can do is admit it. Stop rationalizing and you're more likely to act.

• Analyze what causes you to put things off. Most of us tend to avoid things that are unpleasant, complex, or overwhelming.

- Do the toughest jobs first.
- Tackle unpleasant tasks in small pieces and short time segments.

• Delegate the task to someone else who may enjoy doing it. Others often enjoy what we don't like to do.

• Break complex tasks down into smaller steps. Focus on one step at a time.

• Do a small task that will get you moving in the right direction.

• Give yourself a pep talk. Don't put things off because you're feeling sorry for yourself.

• Don't be a perfectionist. Some risk is inevitable. Remember, you're paid to get results, not to be perfect.

• Don't wait for the right mood. Start in spite of your mood. Thomas Edison said, "Creativity is 99 percent perspiration, and only 1 percent inspiration."

• There are only two rules for achieving anything. Rule 1: Get started. Rule 2: Keep going.

• Commit yourself to action. Set deadlines. Promise results to others. The fear of losing face is a powerful motivator.

• Promise yourself a reward for completing the task. If you earn the reward, be sure to take it.

• Yes, you can! Do it now!

© 2003 by Inscape Publishing, Inc. All rights reserved. Reproduction in any form, in whole or in part, is prohibited. Version 1.1

-	ction Plan to <b>quer Procrastination</b>
	old habit(s) I want to change or eliminate
The	new habit(s) I want to develop:
Step	s I will take to be sure I begin strongly:
to de	sistency and persistence are the only wa velop new habits. To keep myself from ing from my new habit(s), I will:
	h people will I ask to help me, and what ask them to do?



#### **Team Time** Time Mastery Profile<sup>®</sup>

It is always good to ask the question, "What's the best use of my time?" But the larger question is, "What's the best use of our time?" No one works in a vacuum, and no one gets much done alone. Top performance demands the joint effort of many people working together toward a common goal.

The greatest concern is not just for personal time management, but for team time management. When an individual works together with others, effectiveness grows, creating greater productivity for everyone involved. Together, we can do more than the collective efforts of each individual working alone.

Team time management requires an entirely new approach to time management. It suggests that the tempo of the organization is focused not on individuals, but on groups of people working together formally on project teams, committees, task forces, or even collaborating informally. It requires that we learn to think and act with respect to our time as it fits into the greater whole. This is not meant to diminish the individual, but to enlarge the individual's perception.

#### Support Teams

Time Masters are constantly striving to develop a good support team. They realize the value of partners. And they realize that partners are not just the people who report to you — they are also associates. Wherever you work, the success of your organization depends on positive working relationships.

Effective time managers discover many ways to develop a continuing dialogue about time. They find ways to talk about time waste without blaming others.

No matter how hard we try, even with the best intentions, we still waste other people's time and create problems for them. It's inevitable. Unfortunately, there is very little dialogue about these problems. We spend a lot of time complaining, but little time honestly trying to resolve these issues.

#### **Think of Others**

One key to developing good team time management is the honest desire to respect and help others. Little is gained by always thinking in terms of your own self-interest. We're all in this together. You can't solve your time problems at the expense of others or by excluding any consideration of others. At best, it's a temporary gain with disastrous side effects.

We need to improve ourselves, and we need to help others improve too. We need to respect our own time and the time of others. We need to develop good team time management.

Mutual Influence Mastering time is not just an individual problem. It's a matter of mutual influence. We either help each other or we hinder each other. We're all part of the problem, and we're also part of the solution. Take time to be a positive influence for others. Above all, treat others as you would like to be treated. The results are terrific.

Reflect on what you have just read about team time management. Review the statements on the next page. Note action ideas for improving your time teamwork.



# **Key Concepts About Team Time**

Time Mastery Profile<sup>®</sup>

 No matter how good you are, you can't do everything. It is up to you to develop a strong support team to help everyone achieve more. Not one of us can do as much as all of us.

 Don't wait for someone else to take the first step; assume that everything depends on you. "If it is to be, it is up to me."

• Set a good time mastery example for others to follow.

Show people you respect them and their • time. Look for ways to save time for them, including the use of new technologies.

 Ask others how you waste their time. Change your ways. Don't distract team members with needless phone calls or by stopping by their work space without an appointment. Be sure your email messages are clear and complete.

 Don't send emails to an entire list if only a few people need it.

 Nurture work relationships. Get to know people well. Talk with them. Laugh with them. Share their concerns.

 Develop the on-time habit. Deliver what you promise on time.

 Discuss goals, priorities, and plans with superiors, subordinates, team members, and support staff. Do it often.

 Make an agenda before calling or meeting with anyone.

 Don't be in too big a hurry when instructing others. Take time to do it right.

- Take time to be a good listener.
- Start earlier. Ask for things earlier. Give • people plenty of advance notice.

The old habit(s) I want to change or eliminate The new habit(s) I want to develop: Steps I will take to be sure I begin strongly: Consistency and persistence are the only wa to develop new habits. To keep myself from straying from my new habit(s), I will:	Impro	ve Team Time
Steps I will take to be sure I begin strongly: Consistency and persistence are the only wa to develop new habits. To keep myself from	The old	habit(s) I want to change or elimina
Steps I will take to be sure I begin strongly: Consistency and persistence are the only wa to develop new habits. To keep myself from		
Consistency and persistence are the only wa to develop new habits. To keep myself from	Ine nev	v habit(s) i want to develop:
to develop new habits. To keep myself from	Steps I	will take to be sure I begin strongly:
	to deve	op new habits. To keep myself from



# Conclusion

Time Mastery Profile<sup>®</sup>

By now, you've profiled your time mastery habits, developed action plans for improvement, and discovered how your team or work group can use time more effectively. Congratulations!

The key to mastering individual and team time is to follow the five-step approach used for building your action plans:

1. Define what habits, methods, procedures, or behaviors you want to change or eliminate.

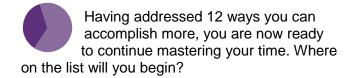
2. Define the new habits, methods, procedures, or behaviors you want to develop.

3. List the steps you will take to be sure you begin strongly.

4. List the things you will do to keep from slipping back into the old patterns.

5. Identify which people you will ask to help you master your new approach. Also, identify specifically what you will ask them to do to help you.

At first, these steps may seem mechanical and stiff. After you have used them to master a few aspects of time management, you will find the process becomes more natural and occurs more quickly.



- Developing my "Can Do" attitude
- Establishing clear goals
- Knowing what to do by prioritizing
- Analyzing my time use
- Mastering planning for effectiveness
- Knowing when to do things by scheduling
- Controlling interruptions
- Improving meeting effectiveness
- Handling written communications
- Increasing delegation strategies
- Conquering procrastination
- Developing team time management